

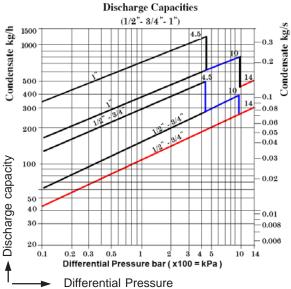
# AYVAZ

# Float Trap with Thermostatic Air Vent



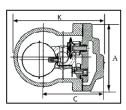
### **Typical Applications**

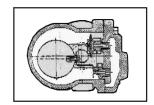
Pharmaceutical industry / Chemical industry / Food industry / Heat Exchangers / Heating Batteries / Tanks / Pans / Drying Cylinders / Ovens

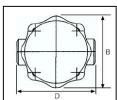


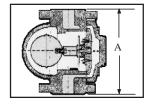
 $\Delta P$  = Inlet Pressue - Outlet Pressure

**Red Chart**  $\Delta p=$  For 14 bar diff. press., **Blue Chart**  $\Delta p=$  For 10 bar diff. press., **Black Chart**  $\Delta p=$  For 4.5 bar diff. press.









## **DIMENSIONS**

<u>-</u>								
Size	Α	K	В	С	D			
15	150	150	108	68	122			
20	150	150	108	68	122			
25	160	167	108	107	145			

# SK 61

## FLOAT TRAP

(Completely Stainless Steel with Thermostatic Air Vent)

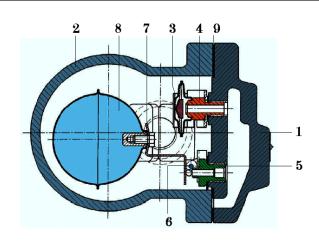
### Main Features

A Float through a simple lever mechanism opens or closes the valve according to the condensate level inside the trap. The opening is proportional with condensate rate. It is uneffected by instantaneous pressure changings. These types of steam traps specially used where prompt and continious discharge of condensate is necessary. For such cases float traps are the ideal traps as well automatically control systems to prove adequate heat transfer.

#### Installation

Cover part can be arranged according to horizontal or vertical installation type.

OPERATING CON	Stainless steel Body					
Max.Allowable Pres		25				
Max.Allowable Tem	)	300				
Max.Operating Pre		25				
Max.Differential Pre		4.5-10-14				
Max.Operating Ten	;)	250				
WEIGHTS						
Connections Fla	nged	nged Screwed		Butt weld		
Sizes mm 15 -	20 - 25	1/2"-3	3/4"-1"			
Weights kg 5.5-5	.5-6.85	4.10-4.	10-4.65			
CONNECTIONS						
Screwed	NPT acc. to ANSI B1		20.1			
Ocicwca	BSP acc. to BS 21					
Flanged	DIN 2533					
Sizes	mm		inches			
	15 - 2	20 - 25 1/2"		-3/4" - 1"		



SPA	D E	$D\Lambda$	Р٦	_C
SEA	$\sim$	$\Gamma \wedge$	-	J

Stainless Steel AISI 316		
Stainless Steel AISI 316		
Stainless Steel		